
DESIGN CHANGES EVERYTHING®










7990

English Cherry Finish

KESWICK

VENEER / LAMINATE COLLECTION 7990







Traditional Styling - Decorative wood accent mouldings, recessed modesty panels, and decorative, plated brass, swinging bail hardware come together to create a rich traditional look.

Top surfaces are detailed with decorative cherry inlay veneer and walnut banding with a UV finish.



Construction - The Keswick Collection consists of wood, wood veneers and wood materials featuring solid wood bases, shaped mouldings and pilasters with an English Cherry finish. Tops are constructed of wood and veneer materials or HPL tops. Veneer tops feature decorative inlaid cherry veneers bordered by a walnut banding. A UV finish provides protection against discoloration from sunlight. HPL tops are straight grained.

Cases feature mortise and tenon construction with wood cleats, glue, screws, staples and threaded inserts with bolts. Drawers are constructed with solid wood sides and backs, veneer fronts with veneer edgebands and three-ply veneer bottoms. Drawer interiors are stained and sealed and showcase dovetail construction.



Keswick is the majestic leader in traditional office environments. An impeccable English Cherry finish on cherry veneer with veneer tops and/orHPL tops and refined styling in solid wood pilasters and mouldings offer unmatched luxury. Desks feature felt-lined center and top drawers and central locking. Pull-out writing shelves offer extra work area at your fingertips.







Function - All drawers are suspended on fully extending, metal, ball-bearing slides allowing easy access to the entire drawer. Box drawers have a 100 lb. load bearing rating. File drawers have a 150 lb. load bearing rating and are equipped with metal rods to accommodate front-to-back letter or side-to-side legal sized hanging file folders.

Computer applicable furniture feature grommets or other openings that facilitate neat and easy management of computer cables.

Desks, credenzas, and returns include convenient pull-out writing boards for an expanded work surface.



EXECUTIVE BOW FRONT DESK



7990-36B

W72 D40 H30

- Pull-out writing board
- · Box / locking box / locking file drawer per pedestal
- Center drawer with a double pencil tray

EXECUTIVE BOW FRONT DESK WITH HPL TOP



7990-36BHPL

W72 D40 H30

- Pull-out writing board
- · Box / locking box / locking file drawer per pedestal
- Center drawer with a double pencil tray

EXECUTIVE DESK



7990-36

W72 D36 H30

- Pull-out writing board
- Box / locking box / locking file drawer per pedestal
- Center drawer with a double pencil tray

EXECUTIVE DESK WITH HPL TOP



7990-36HPL

W72 D36 H30

- Pull-out writing board
- Box / locking box / locking file drawer per pedestal
- Center drawer with a double pencil tray

EXECUTIVE DESK



7990-30

W66 D30 H30

- Pull-out writing board
- · Box / locking box / locking file drawer per pedestal
- · Center drawer with a double pencil tray

EXECUTIVE DESK WITH HPL TOP



7990-30HPL

W66 D30 H30

7990-88

W72 D36 H30 Three drawers

- Pull-out writing board
- · Box / locking box / locking file drawer per pedestal
- Center drawer with a double pencil tray

TABLE DESK



ALSO AVAILABLE:

TABLE DESK WITH HPL TOP

7990-88HPL

W72 D36 H30

EXECUTIVE CREDENZA



ALSO AVAILABLE:

W72 D24 H30

7990-20

• Center drawer with a drop-front

• Two pull-out writing boards

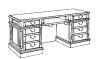
- Cabinet with an adjustable shelf
- Pull-out writing board / box / box / file drawer per pedestal
- Bottom two drawers in each pedestal lock

EXECUTIVE CREDENZA WITH HPL TOP

7990-20HPL W72 D24 H30



KNEEHOLE CREDENZA



ALSO AVAILABLE:

KNEEHOLE CREDENZA WITH HPL TOP

7990-21HPL

W72 D24 H30

COMPUTER CREDENZA

ALSO AVAILABLE:

COMPUTER CREDENZA WITH HPL TOP

7990-22HPL W72 D24 H30



ALSO AVAILABLE:

LATERAL FILE CREDENZA WITH HPL TOP

7990-26HPL



7990-22 W72 D24 H30

7990-26

W72 D24 H30

side legal sized files

7990-21

W72 D24 H30

per pedestal

Pull-out writing board

- Pull-out writing board, box / locking box / locking file drawer in left pedestal
- Pull-out writing board, box drawer and computer cabinet in the right pedestal

• Four locking drawers that accommodate

front-to-back letter sized and/or side-to-

· Box / locking box / locking file drawer

• Drop front, pull-out keyboard drawer

• Wire management access provided

- Cable management access provided
- Drop front keyboard drawer

W72 D24 H30





RIGHT EXECUTIVE L DESK 7990-48 (R) W66 D78 H30



ALSO AVAILABLE: RIGHT EXECUTIVE L DESK WITH HPL TOP Consists of: 7990-48HPL (R)

W66 D78 H30 LEFT EXECUTIVE L DESK

7990-49 (L) W66 D78 H30

LEFT EXECUTIVE L DESK WITH HPL TOP

7990-49HPL (L) W66 D78 H30

Consists of:

- -470 Left Single Pedestal Desk, W66 x D30 -579 Right Single Ped Return, W48 x D24
- Pull-out writing board, box with finished wood pencil tray / locking box with dividers / locking file drawer per pedestal
- Center drawer with a finished wood pencil tray on the single pedestal desk
- Wire management access provided on the returns

-470HPL Left Sinale Ped Desk, W66 x D30 -579HPL Rt Single Ped Return, W48 x D24

Consists of:

-480 Right Single Pedestal Desk, W66 x D30

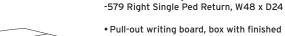
-589 Left Single Ped Return, W48 x D24

Consists of:

-480HPL Right Single Ped Desk, W66 x D30 -589HPL Left Single Ped Return, W48 x D24

RIGHT EXECUTIVE BOW FRONT L DESK Consists of:

7990-57B (R) W72 D88 H30





ALSO AVAILABLE: RIGHT EXECUTIVE BOW FRONT L DESK WITH HPL TOP 7990-57BHPL (R) W72 D88 H30

LEFT EXECUTIVE BOW FRONT L DESK 7990-58B (L)

W72 D88 H30

LEFT EXECUTIVE BOW FRONT L DESK WITH HPL TOP 7990-58BHPL (L) W72 D88 H30

• Pull-out writing board, box with finished wood pencil tray / locking box with dividers

-570B Lt Bow Single Ped Desk, W72 x D40

/ locking file drawer per pedestal · Center drawer with a finished wood pencil tray on the single pedestal desk

• Wire management access provided on the returns

Consists of:

-570BHPL Lt Bow Sql Ped Desk, W72 x D40 -579HPL Rt Sgl Ped Return, W48 x D24

Consists of:

-580B Rt Bow Sgl Ped Desk, W72 x 40 -589 Lt Sgl Ped Return, W48 x D24

Consists of:

-580BHPL Rt Bow Sgl Ped Desk, W72 x 40 -589HPL Lt Sal Ped Return, W48 x D24

RIGHT EXECUTIVE L DESK 7990-57 (R) W72 D84 H30



ALSO AVAILABLE: RIGHT EXECUTIVE L DESK WITH HPL TOP

7990-57HPL (R) W72 D84 H30

LEFT EXECUTIVE L DESK 7990-58 (1) W72 D84 H30

LEFT EXECUTIVE L DESK WITH HPL TOP

7990-58HPL (L) W72 D84 H30

Consists of:

- -570 Left Single Ped Desk, W72 x D36 -579 Right Single Ped Return, W48 x D24
- Pull-out writing board, box with finished wood pencil tray / locking box with dividers / locking file drawer per pedestal
- Center drawer with a finished wood pencil tray on the single pedestal desk
- · Wire management access provided on the returns

Consists of:

-570HPL Lt Single Ped Desk, W72 x D36 -579HPL Rt Single Ped Return, W48 x D24

Consists of:

-580 Right Single Ped Desk, W72 x D36 -589 Left Single Ped Return, W48 x D24

Consists of:

Consists of:

-59 U Bridge, W50 x D24

single ped desk

credenza

-580HPL Right Single Ped Desk, W72 x D36 -589HPL Left Single Ped Return, W48 x D24

-570B Lt Bow Single Ped Desk, W72 x D40

• Pull-out writing board, box / locking box /

· Center drawer with double pencil tray on

Drop-down pull-out keyboard tray on the

locking file drawer per pedestal

-577 Right Single Ped Credenza, W72 x D24

RIGHT EXECUTIVE BOW FRONT U DESK

7990-37B (R) W72 D114 H30



 Cable management access on the credenza ALSO AVAILABLE: and bridge RIGHT EXECUTIVE BOW FRONT U

7990-37BHPL (R) W72 D114 H30

DESK WITH HPL TOP Consists of:

-570BHPL Lt Bow Sgl Ped Desk, W72 x D40 -577HPL Rt Sgl Ped Credenza, W72 x D24 -59HPL U Bridge, W50 x D24

LEFT EXECUTIVE BOW FRONT U DESK

7990-38B (L) W72 D114 H30 Consists of:

-580B Rt Bow Sgl Ped Desk, W72 x 40 -588 Lt Sal Ped Return, W72 x D24 -59 U Bridge, W50 x D24

LEFT EXECUTIVE BOW FRONT U DESK WITH HPL TOP Consists of: 7990-38BHPL (L) W72 D114 H30

- -580BHPL Rt Bow Sgl Ped Desk, W72 x 40 -588HPL Lt Sgl Ped Credenza, W72 x D24
 - -59HPL U Bridge, W50 x D24



RIGHT EXECUTIVE U DESK 7990-37 (R) W72 D110 H30



ALSO AVAILABLE: RIGHT EXECUTIVE U DESK WITH HPL TOP 7990-37HPL (R) W72 D110 H30

LEFT EXECUTIVE U DESK 7990-38 (1) W72 D110 H30

LEFT EXECUTIVE U DESK WITH HPL TOP

RIGHT LATERAL FILE U DESK

7990-38HPL (L) W72 D110 H30

7990-537 (R)

W72 D110 H30

Consists of:

-570 Lt Single Ped Desk, W72 x D36 -547 Rt Lateral File Credenza, W72 x D24 -59 U Bridge, W50 x D24

• Pull-out writing board, box / locking box / locking file drawer in desk pedestal

Center drawer with double pencil tray on single ped desk

• Two locking lateral file drawer credenza accommodates letter or legal size files

 Cable management access on the credenza and bridge

RIGHT LATERAL FILE U DESK WITH HPL TOP Consists of:

-570HPL Lt Sgl Ped Desk, W72 x D36 -547HPL Rt Lat File Credenza, W72 x D24 -59HPL U Bridge, W50 x D24

Consists of:

-580 Rt Sgl Ped Desk, W72 x 36 -548 Lt Lat File Credenza, W72 x D24 -59 U Bridge, W50 x D24

LEFT LATERAL FILE U DESK WITH HPL TOP

7990-538HPL (L) W72 D110 H30

ALSO AVAILABLE:

7990-537HPL (R)

LEFT LATERAL FILE U DESK

W72 D110 H30

7990-538 (L)

W72 D110 H30

Consists of:

-580HPL Rt Sgl Ped Desk, W72 x 36 -548HPL Lt Lat File Credenza, W72 x D24

-59HPL U Bridge, W50 x D24

Consists of:

-570 Lt Single Ped Desk, W72 x D36 -577 Right Single Ped Credenza, W72 x D24 -59 U Bridge, W50 x D24

 Pull-out writing board, box / locking box / locking file drawer per pedestal

Center drawer with double pencil tray on single ped desk

Drop-down pull-out keyboard tray on the credenza

 Cable management access on the credenza and bridge

Consists of:

-570HPL Lt Sgl Ped Desk, W72 x D36 -577HPL Rt Sgl Ped Credenza, W72 x D24 -59HPL U Bridge, W50 x D24

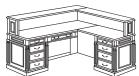
Consists of:

-580 Rt Sgl Ped Desk, W72 x 36 -588 Lt Sgl Ped Credenza, W72 x D24

-59 U Bridge, W50 x D24

-59HPL U Bridge, W50 x D24

Consists of: -580HPL Rt Sgl Ped Desk, W72 x 36 -588HPL Lt Sgl Ped Credenza, W72 x D24 RIGHT RECEPTION L DESK 7990-66 (R) W72 D84 H44



ALSO AVAILABLE: RIGHT EXECUTIVE L DESK WITH HPL TOP
Consists of: 7990-66HPL (R)

W72 D84 H44

LEFT EXECUTIVE L DESK 7990-67 (1)

W72 D84 H44

LEFT EXECUTIVE L DESK WITH HPL TOP

7990-67HPL (L) W72 D84 H44

Consists of:

-507 Left Single Pedestal Desk, W72 x D36 -579 Right Single Ped Return, W48 x D24 -524 Desk Riser, W71.5 x D12

-525 Return Riser, W72 x D12

• Pull-out writing board, box drawer with finished wood pencil tray / locking box with dividers / locking file drawer per pedestal

• Center drawer with a finished wood pencil tray on single ped desk

• Wire management access provided on the return

-507HPL Left Single Ped Desk, W72 x D36 -579HPL Rt Single Ped Return, W48 x D24

-524HPL Desk Riser, W71.5 x D12 -525HPL Return Riser, W72 x D12

Consists of:

-508 Right Single Pedestal Desk, W72 x D36 -589 Left Single Ped Return, W48 x D24

-526 Desk Riser, W71.5 x D12 -527 Return Riser, W72 x D12

Consists of:

-508HPL Right Single Ped Desk, W72 x D36 -589HPL Left Single Ped Return, W48 x D24

-526HPL Desk Riser, W71.5 x D12 -527HPL Return Riser, W72 x D12

RIGHT RECEPTION U DESK

7990-68 (R) W72 D110 H44 Consists of:

-507 Left Single Pedestal Desk, W72 x D36 -577 Right Single Ped Credenza, W72 x D24

-59 U Bridge, W50 x D24 -521 Desk Riser, W71.5 x D12

-522 Credenza Riser, W71.5 x D12 -523 U Riser, W85.5 x D12

ALSO AVAILABLE: RIGHT EXECUTIVE U DESK WITH HPL TOP 7990-68HPL (R) W72 D110 H44

•Pull-out writing board, box drawer with finished wood pencil tray / locking box with dividers / locking file drawer per pedestal

Center drawer with a finished wood pencil tray on single ped desk

Drop-front / pull-out keyboard tray on the credenza

• Wire management access through center drawer on the credenza

Consists of:

-507HPL Lt Sql Ped Desk, W72 x D36 -577HPL Rt Sql Ped Credenza, W72 x D24 -59HPL U Bridge, W50 x D24

-521HPL Desk Riser, W71.5 x D12 -522HPL Credenza Riser, W71.5 x D12

-523HPL U Riser, W85.5 x D12

Consists of:

-508 Rt Sgl Ped Desk, W72 x D36 -588 Lt Sql Ped Credenza, W72 x D24 -59 U Bridge, W50 x D24

-521 Desk Riser, W71.5 x D12 -522 Credenza Riser, W71.5 x D12 -523 U Riser, W85.5 x D12

LEFT EXECUTIVE U DESK WITH HPL TOP

7990-69HPL (L) W72 D110 H44

7990-69 (1)

W72 D110 H44

LEFT EXECUTIVE U DESK

Consists of:

-508HPL Rt Sgl Ped Desk, W72 x D36 -588HPL Lt Sql Ped Credenza, W72 x D24 -59HPL U Bridge, W50 x D24

-521HPL Desk Riser, W71.5 x D12 -522HPL Credenza Riser, W71.5 x D12

-523HPL U Riser, W85.5 x D12





ORGANIZER

7990-53

W13 D9 H13

- Divided storage
- For use with Reception Desk Risers
- Can use horizontally or vertically

OVERHEAD STORAGE WITH WIRE MESH DOORS



7990-41 W36 D15 H50

- Two adjustable shelves
- For use with -14 or -16

OVERHEAD STORAGE WITH LEADED GLASS DOORS



7990-42

- W36 D15 H50 • Two adjustable shelves
- For use with -14 or -16

OPEN OVERHEAD STORAGE



7990-401

- W36 D16 H50
- Two adjustable shelves • For use with -14 or -16

OVERHEAD STORAGE WITH WIRE MESH DOORS

7990-463

W71.75 D16 H50

- Two two-door cabinets
- Each cabinet has two adjustable shelves
- For use with -20, -20HPL, -21, -21HPL, -22, -22HPL, -26, -26HPL, -577, -577HPL, -588, -588HPL

OVERHEAD STORAGE WITH LEADED GLASS DOORS

7990-464

W71.75 D16 H50

- Two two-door cabinets
- Each cabinet has two adjustable shelves
- For use with -20, -20HPL, -21, -21HPL, -22, -22HPL, -26, -26HPL, -577, -577HPL, -588, -588HPL

OVERHEAD STORAGE

7990-62

W72 D15 H50

- Beveled glass doors
- Two adjustable shelves on each side
- Center adjustable shelf
- Center fixed shelf
- 19" vertical clearance for monitor
- Cable management access provided
- •18" task light
- For use with -20, -20HPL, -21, -21HPL, -22, -22HPL, -26, -26HPL, -577, -577HPL, -588, -588HPL

EXECUTIVE OVERHEAD STORAGE WITH WIRE MESH DOORS

W72 D15 H50

- Center fixed and adjustable shelves
- Two cabinets, each with two adjustable shelves
- Three accent lights
- One task light
- 19" vertical clearance for monitor
- For use with -20, -20HPL, -21, -21HPL, -22, -22HPL, -26, -26HPL, -577, -577HPL,

EXECUTIVE OVERHEAD STORAGE WITH LEADED GLASS DOORS

7990-64

W72 D15 H50

- Center fixed and adjustable shelves
- Two cabinets, each with two adjustable
- Three accent lights
- One task light
- 19" vertical clearance for monitor
- For use with -20, -20HPL, -21, -21HPL, -22, -22HPL, -26, -26HPL, -577, -577HPL, -588, -588HPL

Two locking drawers accommodate front-

to-back letter sized and/or side-to-side

• Equipped with an anti-tip device

LATERAL FILE



ALSO AVAILABLE: LATERAL FILE WITH HPL TOP

7990-16HPI W36 D24 H30

FOUR DRAWER LATERAL FILE

7990-17

7990-16

W36 D24 H30

legal sized files

W36 D24 H54

- Four locking drawers accommodate frontto-back letter sized and/or side-to-side legal sized files
- Equipped with an anti-tip device

ALSO AVAILABLE:

FOUR DRAWER LATERAL FILE WITH HPL TOP

7990-17HPI W36 D24 H54

LATERAL FILE STORAGE UNIT

7990-07



Consists of: -071 Base

- -072 Top
- Cabinet with two adjustable shelves
- Two locking lateral file drawers
- Drawers are fully extending and equipped for letter and/or legal hanging files
- · Equipped with an anti-tip device







- -588, -588HPL



EXECUTIVE TWO-DOOR CABINET



7990-14 W36 D24 H30

• Two-door cabinet with one adjustable shelf

MEDIA CENTER CABINET

7990-04 W54 D24 H82



Consists of:

- -041 Base
- -042 Top

Top Cabinet:

- 42" x 21.25" x 36.25" compartment that is cable accessible
- Slide-out back panel; pocket doors
- · Cable ready harness with electrical outlet
- Cable accessible top located shelf **Bottom Cabinet:**
- Two adjustable shelves
- Cable accessible

DOUBLE DOOR WARDROBE



7990-06

- W44 D24 H78 Hanger rod
- Ten adjustable shelves

RIGHT HAND FACING SINGLE DOOR WARDROBE



7990-05 (R)

- W24 D24 H78
- Removable hanger rod
- Five adjustable shelves
- Fixed shelf
- Hinged on right

LEFT HAND FACING SINGLE DOOR WARDROBE



7990-05LH

- W24 D24 H78
- Removable hanger rod
- Five adjustable shelves
- Fixed shelf
- Hinged on left







BOOKCASE



7990-09

- W32 D15 H72
- Two adjustable shelves on top • Two door cabinet below

OPEN BOOKCASE CENTER



7990-108 W32 D16 H80

• Two fixed and four adjustable shelves

LEFT HAND FACING BOOKCASE



7990-118 W33.75 D16 H80

• Two fixed and four adjustable shelves

RIGHT HAND FACING BOOKCASE



7990-128

W33.75 D16 H80

• Two fixed and four adjustable shelves

BUFFET



7990-25B

W66 D24 H36

- Two, felt-lined fully extending drawers with one having a silverware holder
- Two cabinets each with an adjustable shelf
- Heavy duty locking casters







7990-26B W38 D24 H36

- Two, felt-lined fully extending drawers
- Two-door cabinet with an adjustable shelf
- Heavy duty locking casters

42" ROUND CONFERENCE TABLE

7990-89 W42 D42 H30



Consists of:

- -011 Top
- -002 Ped Base

ALSO AVAILABLE:

48" ROUND CONFERENCE TABLE

7990-90 W48 D48 H30 Consists of: -016 Top

-002 Ped Base

42" ROUND CONFERENCE TABLE WITH HPL TOP

7990-89HPL W42 D42 H30

Consists of: -011HPL Top -002 Ped Base

ALSO AVAILABLE:

48" ROUND CONFERENCE TABLE WITH HPL TOP Consists of: 7990-90HPL -016HPL Top W48 D48 H30 -002 Ped Base

8' RECTANGULAR CONFERENCE TABLE WITH TWIN SLAB END BASES

7990-94 W96 D48 H30

Consists of: -004 Top

-007 Slab End Bases (set)



7990-99 W120 D48 H30



Consists of:

- -005 Top (2pc)
- -007 Slab End Bases (set)

12' BOAT TOP CONFERENCE TABLE

7990-97 W144 D48 H30



Consists of: -006 Top (2pc)

- -007 Slab End Bases (set)
- -008 Slab Center Bases

PRESENTATION BOARD



7990-650 W48 D4.75 H49

- Open: 96" x 4.75" x 49"
- Marker board; tack board on interior of each door

END TABLE



7990-10 W24 D24 H24



COFFEE TABLE



7990-40 W48 D24 H18

SOFA/CONSOLE TABLE



7990-82 W48 D18 H28

ROLL ARM EXECUTIVE DESK CHAIR IN BLACK LEATHER



6940-1105 W27 D29.75 H43-46.5

- Gas lift
- Swivel tilt mechanism
- Five star hooded caster base
- 23" seat width
- •19.5" seat depth
- •19"-22.5" seat height

GUEST CHAIR IN SOFT GOLD FABRIC



6855-2105 W25 D26 H34

ALSO AVAILABLE:

GUEST CHAIR IN BURGUNDY FABRIC

6855-2205 W25 D26 H34



KESWICK

VENEER / LAMINATE COLLECTION 7990

EXPANDABLE TABLES PROGRAM



DMI Office's Keswick Expandable Conference Table program offers exceptionally handsome veneer conference tables with the flexibility of size to suit your conference needs. Not only are the tables designed for flexibility of size but they are also engineered to neatly accommodate cable management. The program consists of ten basic components that allow you to create tables starting at 8' or 10' and expanding in 4' increments.

BASIC COMPONENTS:

48" LEFT AND RIGHT SECTION BOAT SHAPED EXPANDABLE TABLE TOPS



7990-9031 W48 D48

48" LEFT AND RIGHT SECTION RECTANGULAR EXPANDABLE TABLE TOPS



7990-9028 W48 D48

60" LEFT AND RIGHT SECTION BOAT SHAPED EXPANDABLE TABLE TOPS



7990-9030 W60 D48

60" LEFT AND RIGHT SECTION RECTANGULAR EXPANDABLE TABLE TOPS



7990-9029 W60 D48

48" CENTER SECTION EXPANDABLE TABLE TOP WITH 44" RAILS



7990-9032 W48 D48

EXPANDABLE TABLE BASE



7990-9033 W28 D5.25 H29

EXPANDABLE TABLE STORAGE BASE



7990-017 W26.5 D4.75 H29.5

RAILS SETS



52" Rails for 8' Table 7990-9034, W52 48" Rails for Left and Right 48" Tops 7990-9035, W60.5 60.5" Rails for Left and Right 60" Tops 7990-9037, W60.5 76" Rails for 10' Table 7990-9038, W76

FEATURES:

- · Each top has a pre-installed grommet.
- Tables constructed of veneer, wood solids and wood product. Tops feature decorative marquetry cherry veneers bordered by walnut veneer banding protected with a UV "top coat resisting scratches, marring and abrasion.
- Included mending plates ensure proper top alignment and secure assembly (1).
- Each base has six adjustable levelers that also assist in correct alignment and assembly.
- Designed with rails providing stability, adding style and helping to conceal the functional wire management troughs (2).
- Wire management troughs or trays provide aesthetically pleasing means to safely manage cables (3).
- Base component designed with cable opening at the top (4) and vertical channel within the base to guide cables out through bottom of the base.
- The cable opening in the top components are also positioned and sized to facilitate the installation of optional data ports/power centers (4).





Image shown, while not Keswick, is an accurate representation of features





8' BOAT SHAPED EXPANDABLE CONFERENCE TABLE Consists of:

7990-96EX -9031 Left & Right Tops W96 D48 H30

-9033 Base (2 needed) -9034 Rail Set for -9031

10' BOAT SHAPED EXPANDABLE CONFERENCE TABLE 7990-120FX Consists of:

7990-120EX

-9030 Left & Right Tops W120 D48 H30 -9033 Base (2 needed)

-9038 Rail Set for 10' Table

12' BOAT SHAPED EXPANDABLE CONFERENCE TABLE Consists of:

7990-144EX -9031 Left & Right Tops W144 D48 H30

-9032 Center Top & Rails -9033 Base (3 needed)

-9035 Rail Set for -9031 (2 needed)

14' BOAT SHAPED EXPANDABLE CONFERENCE TABLE

Consists of: 7990-168EX

-9030 Left & Right Tops W168 D48 H30 -9032 Center Top & Rails -9033 Base (3 needed)

-9037 Rail Set for -9030 (2 needed)

16' BOAT SHAPED EXPANDABLE CONFERENCE TABLE

Consists of: 7990-192EX

W192 D48 H30 -9031 Left & Right Tops

-9032 Center Top & Rails (2 needed)

-9033 Base (4 needed)

-9035 Rail Set for -9031 (2 needed)

18' BOAT SHAPED EXPANDABLE CONFERENCE TABLE Consists of:

7990-216EX

-9030 Left & Right Tops W216 D48 H30

-9032 Center Top & Rails (2 needed) -9033 Base (4 needed)

-9037 Rail Set for -9030 (2 needed)

20' BOAT SHAPED EXPANDABLE CONFERENCE TABLE

Consists of: 7990-240FX

-9031 Left & Right Tops W240 D48 H30

-9032 Center Top & Rails (3 needed)

-9033 Base (5 needed) -9035 Rail Set for -9031 (2 needed)

22' BOAT SHAPED EXPANDABLE CONFERENCE TABLE

Consists of: 7990-264EX

-9030 Left & Right Tops W264 D48 H30

-9032 Center Top & Rails (3 needed)

-9033 Base (5 needed) -9037 Rail Set for -9030 (2 needed) 8' RECTANGULAR EXPANDABLE CONFERENCE TABLE

Consists of: 7990-96REX -9028 Left & Right Tops W96 D48 H30

-9033 Base (2 needed) -9034 Rail Set for -9028

10' RECTANGULAR EXPANDABLE CONFERENCE TABLE 7990-120RFX Consists of:

7990-120REX -9029 Left & Right Tops

W120 D48 H30 -9033 Base (2 needed) -9038 Rail Set for 10' Table

12' RECTANGULAR EXPANDABLE CONFERENCE TABLE

Consists of: 7990-144REX -9028 Left & Right Tops

W144 D48 H30 -9032 Center Top & Rails

-9033 Base (3 needed)

-9035 Rail Set for -9028 (2 needed)

14' RECTANGULAR EXPANDABLE CONFERENCE TABLE

Consists of: 7990-168REX

-9029 Left & Right Tops W168 D48 H30 -9032 Center Top & Rails -9033 Base (3 needed)

-9037 Rail Set for -9029 (2 needed)

16' RECTANGULAR EXPANDABLE CONFERENCE TABLE

Consists of: 7990-192REX

W192 D48 H30 -9028 Left & Right Tops

-9032 Center Top & Rails (2 needed)

-9033 Base (4 needed)

-9035 Rail Set for -9028 (2 needed)

18' RECTANGULAR EXPANDABLE CONFERENCE TABLE Consists of:

7990-216REX -9029 Left & Right Tops

W216 D48 H30 -9032 Center Top & Rails (2 needed)

-9033 Base (4 needed)

-9037 Rail Set for -9029 (2 needed)

20' RECTANGULAR EXPANDABLE CONFERENCE TABLE

Consists of: 7990-240RFX

-9028 Left & Right Tops W240 D48 H30

-9032 Center Top & Rails (3 needed) -9033 Base (5 needed)

-9035 Rail Set for -9028 (2 needed)

22' RECTANGULAR EXPANDABLE CONFERENCE TABLE

Consists of: 7990-264REX -9029 Left & Right Tops W264 D48 H30

-9032 Center Top & Rails (3 needed)

-9033 Base (5 needed)

-9037 Rail Set for -9029 (2 needed)



DMI Office Furniture 9780 Ormsby Station Road Ste 2000 Louisville, KY 40223 888.372.1927 (Fax) 800.755.2878 www.dmiofficefurniture.com











